



BAM1300 - Condition Code Listing

Table of Contents





BAM1300 - Condition Code Listing i

BAM1300 - Condition Code Listing 1

BAM1300 - Condition Code Listing

Asset Management > Reports > Asset Management Reports > Condition Code Listing

This report lists all selected items with their descriptions within each condition code. The sort is by room number within department within condition code. Each condition code will cause a page break.

Parameter	Description
Select Condition Code(s), or blank for ALL	Type the gain code separating multiple gain codes with a comma. Or, click  to search for gain codes . Otherwise, leave blank to use all gain codes.
Select Room Nbr(s), or blank for ALL	Type the room number separating multiple room numbers with a comma (e.g., 123, G-3). Or, click  to search for room numbers . Otherwise, leave blank to use all room numbers.
Select Department(s), or blank for ALL	Type the department, including all leading zeros and separating multiple departments with a comma (e.g., 041, ADMIN). Or, click  to search for departments . Otherwise, leave blank to use all departments.
From Acquired Date (MMDDYYYY), or blank for ALL	Type the from acquired date in the MMDDYYYY format, or leave blank to use all from dates.
To Acquired Date (MMDDYYYY), or blank for ALL	Type the to acquired date in the MMDDYYYY format, or leave blank to use all to dates.
Select Item Nbr(s), or blank for ALL	Type the ten-digit item number, including all leading zeros and separating multiple item numbers with a comma (e.g., 0000001991, 1236571991). Or, click  to search for item numbers . Otherwise, leave blank to use all item numbers.

[Generate the report.](#)