

Retrieve User Name/Reset Password - Get Hints

Table of Contents

Retrieve I	User Name/Reset Pa	assword - Get Hints	1
iculeve i	usei Naille/Nesel F	a33WUIU - UEL IIIIIL3	


Retrieve User Name/Reset Password - Get Hints

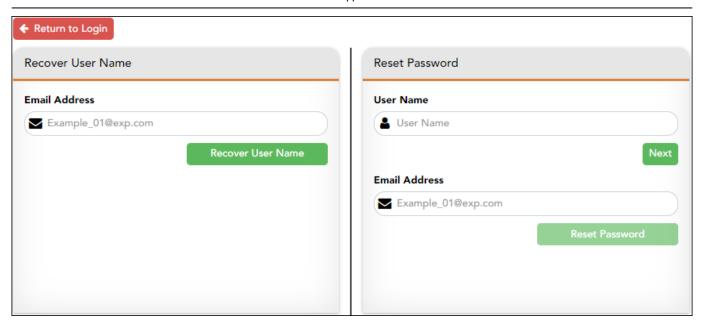
II. Retrieve your user name, or update your password.

If you have forgotten your password, you can reset it. You can also change your password at any time.

From the Login page, click the link below the login fields to go to the Reset Password page.

MOBILE DEVICE USERS: On a mobile device, tap **Login** to access this link.





Reset Password

You have two options for resetting your password: By User Name and By Email Address.

By User Name:

User Name	Type your User Name.
-----------	----------------------

☐ Click **Next**.

You are prompted to enter the answer to one of your hint questions.

 \square Type the answer and click **Next**.

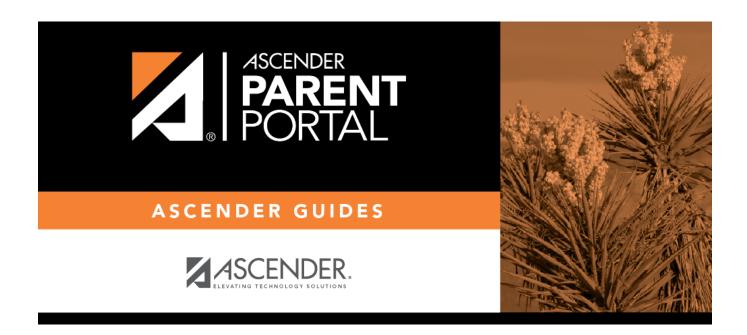
Password	Type a new password.
Re-enter Password	Re-type a new password.

Click Finish.

The My Account page opens.

By Email Addres

Email Address	Type your email address.
☐ Click Reset Password .	
A message is displayed indicat email address entered.	ing that instructions for resetting your password were sent to the
☐ Click Close to close the messag	ge.
Return to ParentPortal, and log	g on using your user name and password.



Back Cover