



By Individual (Control Number)

Table of Contents

By Individual (Control Number) 1


By Individual (Control Number)

Scheduling > Maintenance > Control Number > By Individual


This tab allows you to assign or change the next year control number for one or more students.

Assign or change next year control numbers:

☐ Enter the selection criteria:

Instr ID	Click  to to select the instructor's ID (i.e., control number) . This is the control number to which all selected students will be changed. The instructor's name is displayed.
-----------------	---


☐ Select a student:

Stu ID	Click  to to select the student whose control number you want to change.
---------------	---

☐ Click **+Add** to select another student. A blank row is added to the grid.

☐ Click **Save**.

The new control number is assigned to the selected students and is displayed in the **NY Cntrl #** field.

	Remove the student from the page. Saved records are not deleted.
Clear	Clear all students from the page. Saved records are not deleted.



Back Cover