

**ASCENDER GUIDES** 





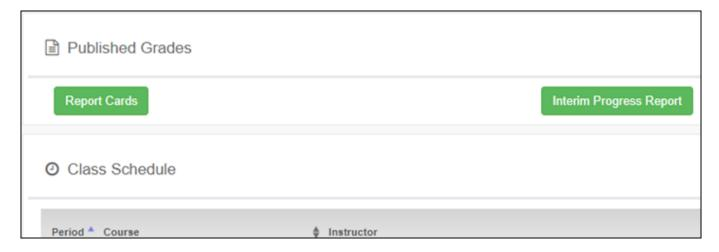
2024/01/30 00:41 II

## **Table of Contents**

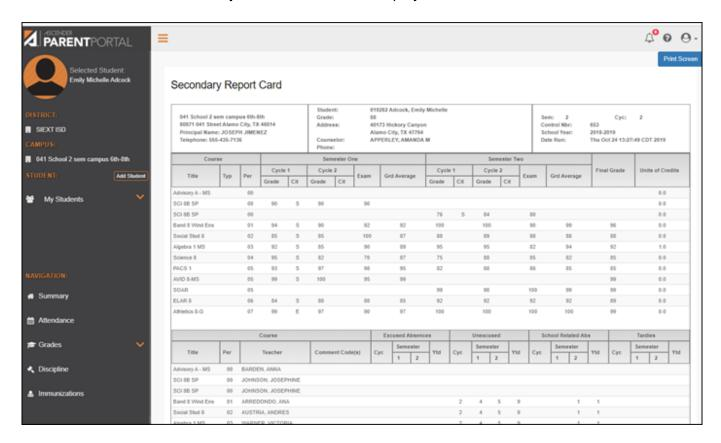
2024/01/30 00:41 III

2024/01/30 00:41 IV

If your student's report card or interim progress report (IPR) is available, a button is displayed.

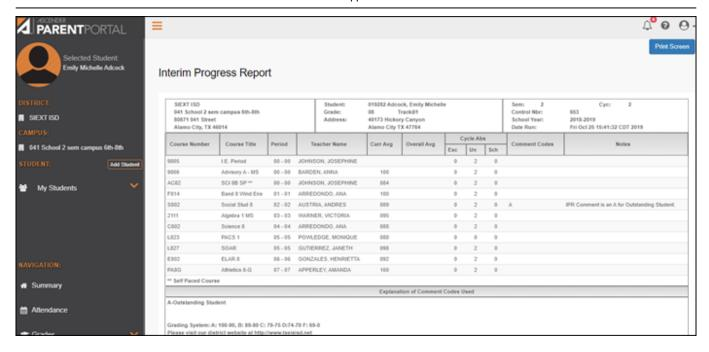


☐ Click the **Report Cards** button to view the student's report card. If a skills-based report card is available, the **Skills Based Report Cards** button is displayed.



☐ Click the **Interim Progress Report** button to view the student's IPR.

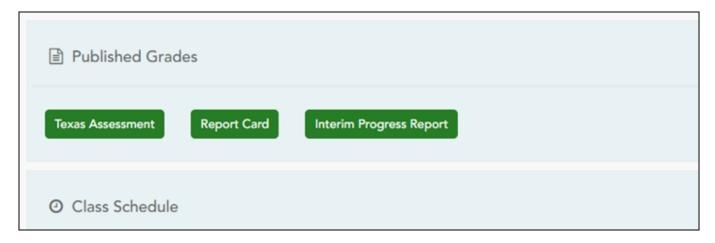
2024/01/30 00:41



The report is displayed. Click **Print Screen** to print the screen as it appears on the page. **NOTE:** Print screen dimension can be no greater than 992 pixels.

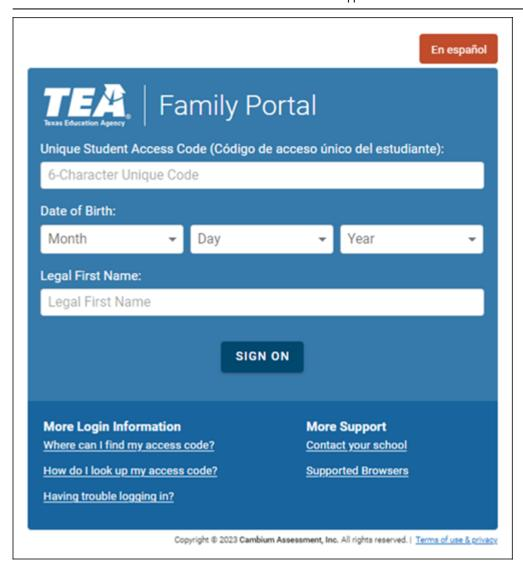
Only the most current report card or IPR is provided.

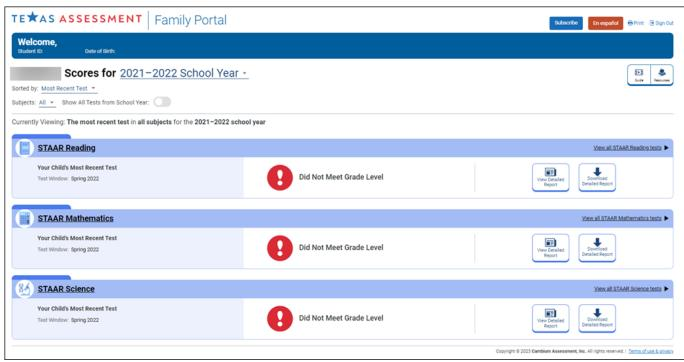
If your student's Texas Assessments are available, a button is displayed.



☐ Click the **Texas Assessment** button to be directed to the Family Portal login page to login and view the student's available assessments, or click here to view information for ASCENDER ParentPortal Single Sign-on.

2024/01/30 00:41





2024/01/30 00:41



## **Back Cover**

2024/01/30 00:41 4