

Core Collection: Charter School Waitlist

ii

Table of Contents

| District Level | 1 |
|----------------|-------|
| Campus Level | 2 |
| Student Level | 4 |
| Report | 5 |
| • | |

Core Collection: Charter School Waitlist

This page shows you how to enable and set up the Charter School Waitlist. It also lets you add, delete or edit students in it and create interchanges and run reports for it.

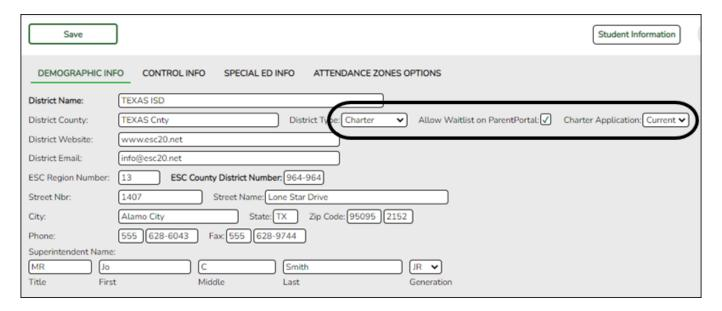


IMPORTANT: Each LEA will have unique situations. Some of the dates, images, and examples provided in this document are for informational and instructional purposes only and may not completely represent your LEA's process.

District Level

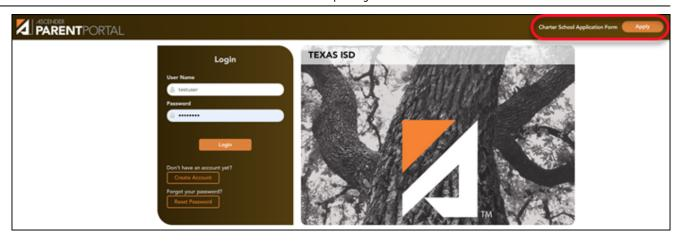
The district must set their preferences on this page. This will enable the Charter School Waitlist features.

Registration > Maintenance > District Profile > District Maintenance > Demographic Info



☐ Select **District Type** to indicate whether the district is *Independent, Charter*, or *Private*. Select *Charter* to enable the Charter School Waitlist features.

□ Select **Allow Waitlist on ParentPortal** to enable the display of the Charter School Application Form **Apply** button on the ASCENDER ParentPortal Login page. This field only displays if the **District Type** field is set to *Charter*.



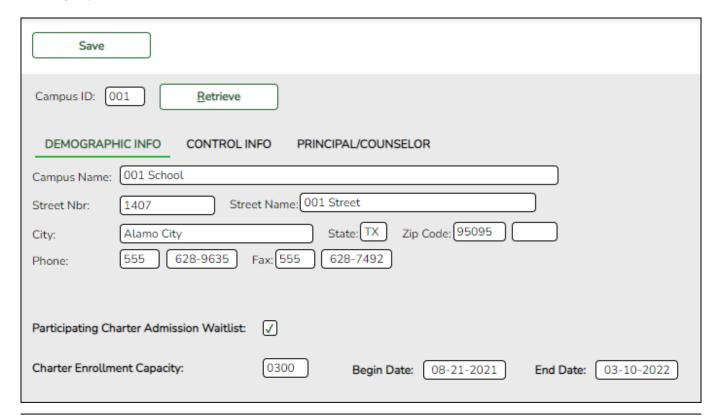
□ Select **Charter Application** to *Current* or *Next* to indicate the Charter School Application Form school year in ASCENDER ParentPortal. This field only displays if the **District Type** field is set to *Charter*.

☐ Click **Save**.

Campus Level

Select whether or not this campus will have a waitlist by checking or unchecking **Participating Charter Admission Waitlist**. Do this for each campus at the Charter School. Enter the enrollment capacity for the campus in the **Charter Enrollment Capacity** field.

Registration > Maintenance > Campus Profile > Campus Information Maintenance > Demographic Info



| State Reporting |
|--|
| ☐ Select Participating Charter Admission Waitlist for each charter school campus to indicate whether or not the campus will have a waitlist for admission. |
| ☐ In the Charter Enrollment Capacity field, type the number (up to four digits) of students to which the charter school's campus is able to provide instruction without exceeding staffing and facility limitations and the approved charter holder's maximum enrollment. |
| NOTE: At this time the Begin Date and End Date are not reported for EdFi purposes. |
| □ Click Save . |
| Create an export file of all students at the campus (or all campuses) who are missing a value for Texas Unique ID. Registration > Utilities > Texas Unique Student ID Processing > UID Export |
| UID EXPORT UID IMPORT |
| Select Export Type Execute Missing UID Report Missing CSW UID Report |
| Ending School Year: 2022 |
| ● UID Enrollment ○ UID Assignment ○ Charter School Waitlist |
| ☐ Click the Missing CSW UID Report button to view a report of report of Charter School Waitlist students missing a Texas Unique ID . The report opens on the same page, below the fields. Click Close CSW Report to hide the report. |
| ☐ Select Charter School Waitlist to create an export file of Charter School Waitlist students who are missing a value for Texas Unique id. |
| NOTE: In the Student Information section on Registration > Maintenance > Charter School Waitlist > Demographics, the fields for First and Last name, Sex, DOB, State Student ID and Grd Lvl Applying For are required for the file to export. |
| NOTE : These fields only display if the District Type field is set to <i>Charter</i> on Registration > Maintenance > District Profile > District Information > Demographic Information. |

Create an import file updated with Charter School Waitlist students.

Registration > Utilities > Texas Unique Student ID Processing > UID Import



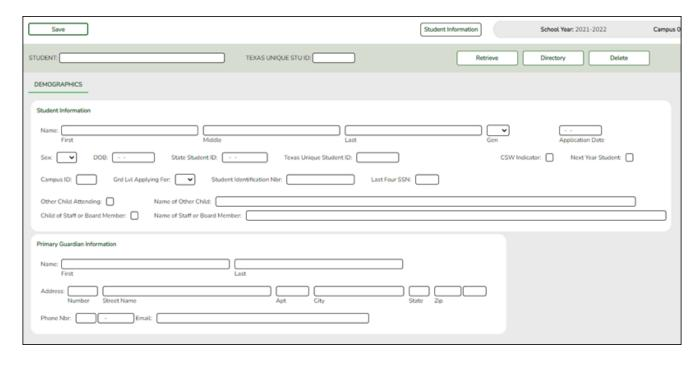
- ☐ Select Charter School Waitlist Students.
- ☐ Click **Browse**, then click **Choose File**. Locate and Select the file.
- ☐ Click **Submit**.
- ☐ Click **Execute**.

Student Level

There are two additional options the district may use to enter the student data.

- ☐ You may use the Charter School Waitlist Import Data file format (Data File Layout).
- ☐ You may create or retrieve a record on the (Charter School Waitlist) page. This page allows you to:
 - Add Waitlist Data
 - Update Waitlist Data
 - Delete Waitlist Data

Registration > Maintenance > Charter School Waitlist



Report

Registration > Reports > Registration Reports > Student > SRG4000 - Charter School Waitlist Roster Report

| Value | List |
|--------------|------|
| 001 | : |
| | ÷ |
| С | |
| | |
| | 001 |

| Date Run: Cnty-Dist: 031-775 - Campus: 001 - 001 Se | TEXAS ISD | TSDS CSW ROSTER REPORT LEA-Level Data Charter School Waitlist 2020-2021Collection | | | | | Program ID: Page: | SRG400 1 of 3 | 0 |
|---|--------------------------------|--|----------|-----------------------------|----------------------|---------------------|----------------------|------------------|---|
| Enrollment Capaci | ty: 0432 | # of Charter Students E | nrolled: | 132 | Charter Admission Wa | itlist Indicator; Y | | | |
| Student Name Farr, Elli | <u>Unique ID</u> 3975576295 | Student ID 222335544 | Sex M | Date of Birth 07/16/2007 | Grade Level 08 | CSW Ind | | | |

SGR4000 was added to provide charter school waitlist roster information for state reporting purposes.

- ☐ In the **Campus ID (Blank for All)** field, type a three-digit campus ID, or leave blank to create a report for all campuses.
- ☐ In the **Grade Level (Blank for All)** field, type a two-character grade level, or leave blank to create a report for all campuses.
- \square In the **Current or Next Year Students (C=Current,N=Next Year)** (Required) field, enter *C* to display current students or *N* to display next year students.
- ☐ Click **Run Preview**.

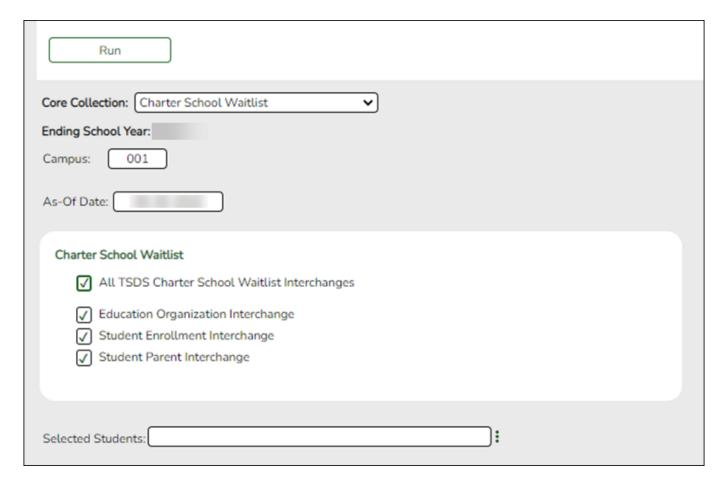
NOTE: This report is only available if the **District Type** field is set to *Charter* on Registration > Maintenance > District Profile > District Maintenance > Demographic Info.

IMPORTANT: There is a currently not an as of date parameter for this report. It is recommended to run this report on 09/24/2021 and save it for data verification.

PEIMS Reporting

All districts that are District Type *Charter* need to create the Charter School Waitlist interchange.

State Reporting > Utilities > Create TSDS Core Collections Interchanges > Charter School Waitlist




NOTES:

- This option only displays if the **District Type** field is set to *Charter* on the Registration > Maintenance > District Profile > District Information > Demographic Info tab.
- If the campus is participating (i.e. the **Participating Charter Admission Waitlist** check box is selected on the Registration > Maintenance > Campus Profile > Campus Information Maintenance > Demographic Info tab) and students are on the waitlist, then all three interchanges are generated.
- If the campus is participating and there are no students on the waitlist, then only the Education Organization Interchange is generated.

| ☐ In the Core Collection dropdown menu, select the submission type. For the Charter Sch | nool ' | Waitlist |
|--|--------|----------|
| submission, select Charter School Waitlist. | | |

☐ In the **Campus** field, type a three-digit campus ID, or leave blank to create interchanges for all

| campuses. |
|--|
| ☐ In the As-Of-Date field, (Required) enter the as-of date for running this utility. The As-Of Date must be the last Friday in September . |
| □ Click Run . |



Back Cover