

Core Collection: Early Childhood Data System - PK Submission (Updated 2023-2024)

Table of Contents

Core Collection: Early Childhood Data System - PK Submission (Updated 2022-2023) $\ \dots \ 1$

Core Collection: Early Childhood Data System - PK Submission (Updated 2022-2023)

The Early Childhood Data System (ECDS) collection is one of the TSDS Core Collections. This guide covers the submission of prekindergarten (PK) data. (Kindergarten data is submitted separately.) The reporting of PK program data for ECDS is mandatory for all public school districts. The reporting of private PK program data is optional.

LEAs are required to submit specific demographic, classroom link, and special program data elements for the ECDS PK collection. All elements will be submitted in the PEIMS Summer Collection.

The ECDS PK submission is due June 27, 2024.

NOTE: The assessment vendor will provide the ECDS PK assessment data directly to LEAs in TWEDS-compliant XML format. LEAs will load the assessment data files into TSDS.

Extract Rules and Edits for 2023-2024

NEW FOR 2021-2022:

• CHILD-CARE-OPERATION-NUMBER (E1726) identifies the operation number of the childcare facility which participates in a partnership with a Local Education Agency.



IMPORTANT: Each LEA will have unique situations. Some of the dates, images, and examples provided in this document are for informational and instructional purposes only and may not completely represent your LEA's process.

Prerequisites

Prerequisites:

• Verify that all roles and users are correct in ASCENDER Security Administration.

Terminology:

- **Interchange:** A file that contains data in the correct format to be transferred to TEA.
- Complex Type: A grouping of Elements within an Interchange.
- **Element:** A specific unit of data that must be reported to the TEA.

Hard-coded elements

The following values are built into the program, are the same each time they are extracted, and cannot be changed by the user:

- ORGANIZATION-CATEGORY (E1240) is the classification of the education agency according to the level of administrative and operational control granted by the state. **This is hard coded in the program as "ESC," "LEA," or "School" according to the county-district number.**
- STUDENT-IDENTIFICATION-SYSTEM (E1090) is the coding scheme used for identification and record-keeping purposes by schools, social services, or other agencies to refer to a student. This is hard coded in the program as "State" and the student's SSN is used.

I. Verify ASCENDER Business Data

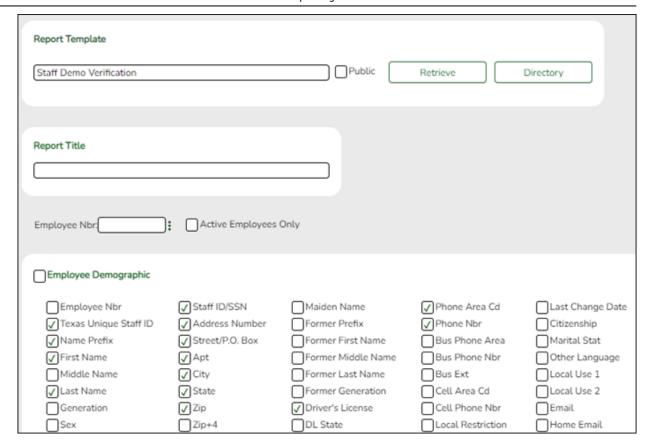
Verify data for each element in the ASCENDER Personnel application. It is suggested that you run reports first, and then use the maintenance pages in the Personnel application to update data where needed.

Personnel

Personnel Reports

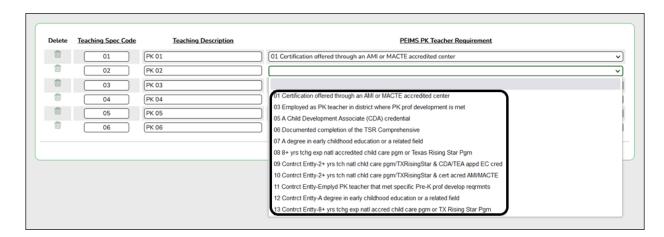
Personnel elements can be verified by running the following reports:

Personnel > Reports > User Created Reports



Use the User Created Report to verify staff demo data.

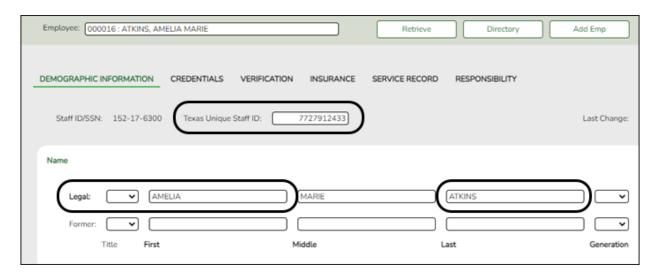
Personnel > Reports > Personnel Reports > HRS1600 - Certification Report





HRS1600 allows you to view a list of instructors assigned to a particular teacher specialization code that is associated with the PK teacher certification requirement.


Personnel > Maintenance > Staff Demo > Demographic Information



Reported Elements from Demographic Information:

Element	Code Table	Data Element	ASCENDER Name
E1524	 -	TX-UNIQUE-STAFF-ID	Texas Unique Staff ID
E0703	 -	FIRST-NAME	Legal - First
E0705	 -	LAST-NAME	Legal - Last

• Personnel > Tables > Credential > Teaching Specialization



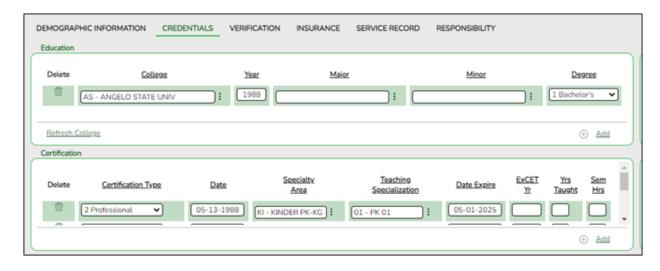
Interchange: StaffAssociationExtension

Complex Type: StaffExtension

The **PEIMS PK Teacher Requirement** field is used to indicate if a particular teaching specialization code is associated with required additional qualifications for the High Quality Prekindergarten Program.

Setting up codes for all **PEIMS PK Teacher Requirement** codes (one for each code in table C207) is recommended but not required.

Personnel > Maintenance > Staff Demo > Credentials



Reported Elements from Credentials:

Element	Code Table	Data Element	ASCENDER Name
E1581	C207	PK-TEACHER-REQUIREMENT	PEIMS PK Teacher Requirement/Teaching Specialization

II. Verify ASCENDER Student Data

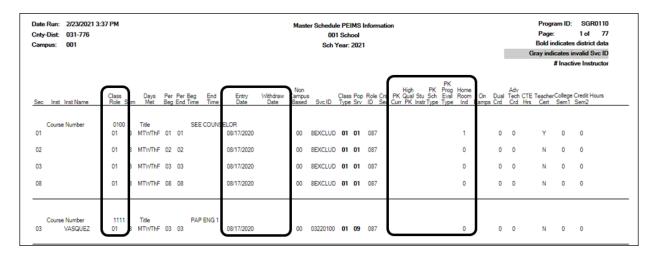
Verify data for each element in the ASCENDER Student applications. It is suggested that you run reports first, and then use the maintenance pages in the Student applications to update data where needed.

Grade Reporting

• Grade Reporting Reports

Grade Reporting elements can be verified by running the following reports:

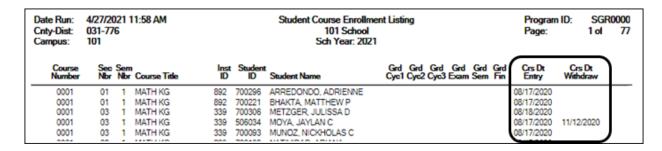
Grade Reporting > Reports > Grade Reporting Reports > Master Schedules > SGR0110 - Master Schedule PEIMS (Grd Rpting)



For PK course-sections, verify the instructor's Class Role, Entry Date, Withdraw Date, as well as PK Curr, High Qual PK, Stu Instr, PK Sch Type, PK Prog Eval Type, and Home Room Ind.

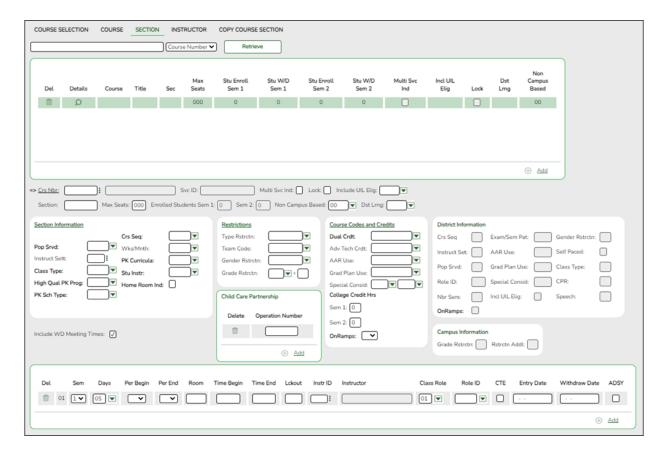
Grade Reporting > Reports > Grade Reporting Reports > Student Schedules >

SGR0000 - Student Course Enrollment Listing



For PK course-sections, verify the **Crs Dt Entry** and **Crs Dt Withdraw** fields for all students.

• Grade Reporting > Maintenance > Master Schedule > Campus Schedule > Section



Reported Elements from Section:

Element	Code Table	Data Element	ASCENDER Name
E1580	C088	HIGH-QUALITY-PK-PROGRAM INDICATOR	High Qual PK Prog
E1555	DC152	PK-SCHOOL-TYPE	PK Sch Type
E1579	C206	PK-CURRICULA	PK Curricula
E1558	DC153	STUDENT-INSTRUCTION	Stu Instr
E1440		HOMEROOM-INDICATOR	Home Room Ind
E1726		CHILD-CARE-OPERATION-NUMBER	Operation Number

IMPORTANT: Be sure **Home Room Ind** is selected for at least one class for all PK students, and that the student was enrolled in this class on the reading assessment date.

- A student can only have one home room selected. (This is a new TEA edit for 2018-2019.)
- If a student was in one homeroom from the beginning of the school year, then
 moved to another home room on December 1 (for example), but tested in the first
 home room class, the second class must not have the homeroom indicator set.

The home room indicator identifies the instructor in the ECDS PK system who will be used in the ECDS PK reports. For each PK homeroom **Instructor**, verify the following on **Grade Reporting > Maintenance > Master Schedule > Campus Schedule > Instructor**:

- The instructor must not be excluded from PEIMS Reporting. Be sure Exclude from PEIMS is not selected.
- The instructor must have a valid **Staff ID** or **SSN**.

Element	Code Table	Data Element	ASCENDER Name
E1065		ASSIGNMENT-BEGIN-DATE	Entry Date
E1066		ASSIGNMENT-END-DATE	Withdraw Date

• Grade Reporting > Maintenance > Student > Individual Maint > Crs Assign



Reported Elements from Crs Assign:

Element	Code Table	Data Element	ASCENDER Name
E1069	—-	STUDENT-BEGIN-DATE	Entry Date
E1070		STUDENT-END-DATE	WD Date

Registration

Registration Reports

Student registration elements can be verified by running the following reports:

Registration > Reports > Create Registration Report

Demo1 Demographic Information
Sch Yr
✓ Race ✓ White ✓ Black/African American ✓ Asian ✓ American Indian/Alaskan Native ✓ Hawaiian/Pacific Isl
✓ Student Indicators ✓ Elig ✓ Attribution ✓ Camp ID Resid ✓ Eco Disadvan ✓ Military Connected ✓ Foster Care ✓ Star of Texas Award ✓ Rep Excl ✓ Active ✓ Record Status ✓ Cnty Residence ✓ NSLP
Current / Next Year Information Control Num CY Team Next Yr Cntrl NY Team Nxt Yr Camp Here Last Yr CY Transfer Factor NY Transfer Factor
BIVESL BIVESL

Use the Create Registration Report to verify student demographic data, as well as the EB indicator.

Registration > Reports > Registration Reports > Program > SRG1200 - Student Status Changes by Program

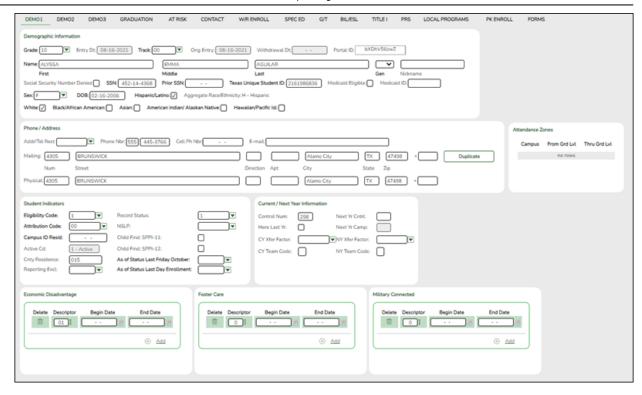
Date Run: Cnty-Dist: Campus:	4/27/2021 10:55 AM 031-776 101	Stud	dent Status By Progr 101 School Sch Year: 202						ogram ID: SR age: 4	G1200 of 46)	
Enrollment F	Records:											
	Jent Name ELTON, LEANDRO P ment: The Student has	PK XXX-XXX-XXXX 08-7		Withdraw Rs 10-27-2020 8	sn Stat Excls	<u>Elig</u> 2	_	Attrib 00	Camp Res	CTE I	Yrs US Eco Sch Dis 01	Stu Lang 98
700294 SKE	LTON, JESSICA A ment: The Student has	PK XXX-XX-XXXX 08-	17-2020 08-17-2020		1	2	03	00		1	01	98
	EDY, SADIE ment: The Student has	PK XXX-XX-XXXX 08- this comment	17-2020 08-17-2020		1	2	03	00		1	01	98
	RY, MARICELLA L ment: The Student has	PK XXX-XX-XXXX 08-2 this comment	24-2020 08-24-2020		1	2	03	00		1	02	01
	MPSON, JAMES T ment: The Student has	PK XXX-XX-XXXX 08- this comment	17-2020 08-17-2020		1	2	03	00		1	01	98
700309 W/N	ANS, ISIAH E	PK XXX-XX-XXXX 08-	25-2020 08-25-2020		1	2	03	00		1	01	98

Set the **Print Enroll Records** parameter to Y to verify student entry and withdrawal dates.

Date Ru Cnty-Dis				Student St		By Progra 1 School	am Ch	ang	es					_	ram ID: S			
Campus	: 101				Sch	Year: 202	21							Pag	je: 4	of 7		
Special I	Education Records:																	
Ch. ID	Student Name		C-J CCN	(50)		Withdra		d	Pri	Instruc					Reg Day			al
	Student Name FLORES, JAYMI M		05 XXX-XX-XX	OO 08-17-2	_	Withdra	W PG	sn.	Disab 08	<u>Set</u>	No	ab Spe	ecn i	elig 1	Sch Deal	_	Agent	_
	GARZA, KRISTAL M		05 XXX-XX-XX				- 1		08	40	No		0	i	Ö			
	GONZALEZ, AIDAN I		05 XXX-XX-XX				- 1		80	40	No		0	1	0			
	HALL, ALYSSA A		05 XXX-XX-XX				- 1		06	41	No		0	1	0			
	HORELKA, ANIYAH J LEE. KORBIN M		05 XXX-XX-XX 05 XXX-XX-XX				- 1		08 10	41 41	No No		0	1	0			
	LEYVA, REBECCA I		05 XXX-XX-XX				- 1		08	41	No		0	i	0			
	LOERA, JOSE A		05 XXX-XX-XX				- 1		08	41	No		0	i	Ö			
505404	LOPEZ, MAYSON D		05 XXX-XX-XX	08-17-2	2020		- 1		02	41	No) (0	1	0			
	LUGO, SERENITY A		05 XXX-XX-XX				- 1		80	41	No		0	1	0			
	MCQUAY, BRAXTON L		05 XXX-XX-XX				- 1		10	41	No		0	1	0			
	PAXSON, CARLOS M PINTADO, LOGAN A		05 XXX-XX-XX 05 XXX-XX-XX			10-08-20	20 8	n	08 08	40 41	No No		0		0			
	PINTADO, LOGAN A		05 XXX-XX-XX			10-00-20	20 0	•	08	41	No		0	i	Ö			
	RAMOS, SAVANNAH		05 XXX-XX-XX				- 1		08	41	No) (0	1	0			
	RENDON, OMAR N		05 XXX-XX-XX				- 1		08	40	No		0	1	0			
	ROSALES, HAYLEE		05 XXX-XX-XX				1		02	41	No		0	1	0			
$\overline{}$	TORRES, LANDON T		05 XXX-XX-XX	XXX 08-17-2	2020		_		09	00	No)	1	1	0			
SHID	Student Name	Grd	SSN	Date Entr	. V	Date //thdraw	Wd Rsn	В	i esi	떒	Stu .ang	Home Lang		Admi	in Perm Cd	Yrs US Sch	Alt Lang Cd	BiVESU Fund Co
	MOORE, ALEXXA L	_	XXX-XX-XXXX	08-20-202		riararaw	1300	0		1	01	01	08-19	_		Jul	00	BE
	TERRY, MARICELLA L		XXX-XX-XXXX	08-26-202				0		1	01	01	-		K		00	-
	CERNA, ROCKY D		XXX-XX-XXXX	08-17-202				0		1	01	01			K		00	BE
	CORONADO, MARISELA		XXX-XX-XXXX	08-17-202				0		1	01	01			K		00	BE
	DARROW, DANICA M		XXX-XX-XXXX	08-17-202				0		1	01	01			K		00	BE
700313	GONZALES, MEAGAN D	PK	XXX-XX-XXXX	09-04-202	0 09	-08-2020	80	0	2	1	01	01			K		00	BE
700072	HERNANDEZ, OMAR E	PK	XXX-XXX-XXXX	08-17-202	0			0	2	1	01	01			K		00	BE
700108	NATIVIDAD, ARIANA	PK	XXX-XX-XXXX	08-17-202	0)	0	2	1	01	01			K		00	BE
_				$\overline{}$						$\overline{}$								
PK Enro	Il Records:			_										_	PK Fundi	-	DV C	econdar
700247	Student Name AGUILAR, EDWARD L		Grd SSN PK XXX-XX-X PK XXX-XX-X	OOXX 08-17		-	<u>draw</u>	<u>Wo</u>	l Rsn	Eliq Co	<u>PK</u>	Progr	am Co		Source 2			inding_
	AMADOR, ZACHARY N AMBRIZ, JOSE B		PK XXX-XX-X							5	ı	02 02			2			
	BAILEY, DARCY R		PK XXX-XX-X							2	1	02			2			
	BALBOA, TRAVIS Y		PK XXX-XX-X							2	ı	02			2			
	BOSQUEZ, JOHNNY H		PK XXX-XX-X							5	ı	02			2			
700243	CARRILLO, CODY A		PK XXX-XX-X							2	1	02			2			
	CEARLEY, EMMITT S		PK XXX-XX-X							2	1	02			2			
	CORONADO, TRISTEN L		PK XXX-XX-X							2	1	02			2			
	CULBREATH, MIGUEL E		PK XXX-XX-X							2	1	02			2			
	DELACERDA, CAIRO J		PK XXX-XX-X							5	1	02			2			
	DILLON, ZAHARA E DOUGLAS, JONATHAN F	,	PK XXX-XX->							2	l	02 02			2			
700203	DOUGLAS, JONATHAN F	1	PK XXX-XX-X				,			2	١.	02			2			

Set the **Print Special Ed Records**, **Print Bilingual/ESL Records**, and **Print PK Enroll Records** parameters to Y to verify program information. These reports can be run individually.

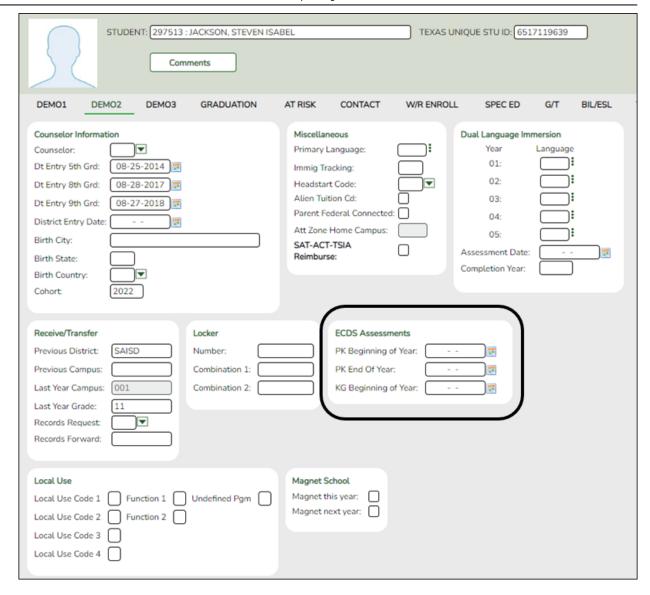
• Registration > Maintenance > Student Enrollment > Demo1



Reported Elements from Demo1:

Element	Code Table	Data Element	ASCENDER Name
E0703		FIRST-NAME	Name - First
E0704		MIDDLE-NAME	Name - Middle
E0705		LAST-NAME	Name - Last
E1523		TX-UNIQUE-STUDENT-ID	Texas Unique Student ID
E0004		SEX-CODE	Sex
E0006		DATE-OF-BIRTH	DOB
E1064		HISPANIC-LATINO-CODE	Hispanic/Latino
E1063		WHITE-CODE	White
E1061		BLACK-AFRICAN-AMERICAN-CODE	Black/African American
E1060		ASIAN-CODE	Asian
E1059		AMERICAN-INDIAN-ALASKA-NATIVE-CODE	American Indian/ Alaskan Native
E1062		NATIVE-HAWAIIAN-PACIFIC-ISLANDER-CODE	Hawaiian/Pacific Isl
E0785	C054	ECONOMIC-DISADVANTAGE-CODE	Eco Disadvan
E0017		GRADE-LEVEL-CODE	Grade

• Registration > Maintenance > Student Enrollment > Demo2



Reported Elements from Demo2:

Element	Code Table	Data Element	ASCENDER Name
E1397		ADMINISTRATION-END-DATE	

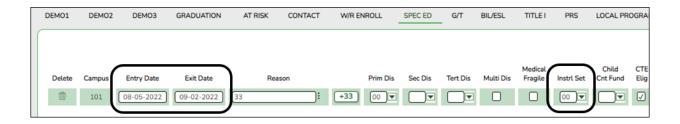
Registration > Maintenance > Student Enrollment > W/R Enroll



Reported Elements from W/R Enroll:

Element	Code Table	Data Element	ASCENDER Name
E0975	 -	INSTRUCTIONAL-TRACK-INDICATOR-CODE	Track


• Registration > Maintenance > Student Enrollment > SpecEd



Reported Elements from SpecEd:

Element	Code Table	Data Element	ASCENDER Name
E0794	C088	SPECIAL-ED-INDICATOR-CODE	Entry/Exit Date

Registration > Maintenance > Student Enrollment > Bil/ESL



Reported Elements from Bil/ESL:

Element	Code Table	Data Element	ASCENDER Name
E0790	C061	EMERGENT-BILINGUAL-INDICATOR-CODE	EB Cd

IMPORTANT: The **EB Code** cannot be updated from the State Reporting > Maintenance > Summer > Student > Demo page. It must be correct on this tab so that it is correct in the *Student* interchange.

Registration > Maintenance > Student Enrollment > PK Enroll



Reported Elements from PK Enroll:

Element	Code Table	Data Element	ASCENDER Name
E1078	C185	PK-PROGRAM-TYPE-CODE	PK Program Code
E1079	C186	PRIMARY-PK-FUNDING-SOURCE-CODE	PK Funding Source
E1080	C186	SECONDARY-PK-FUNDING-SOURCE-CODE	PK Secondary Funding

IMPORTANT: The **EB Code** cannot be updated from the State Reporting > Maintenance > Summer > Student > Demo page. It must be correct on this tab so that it is correct in the *Student* interchange.

III. Verify Data and Create XML File

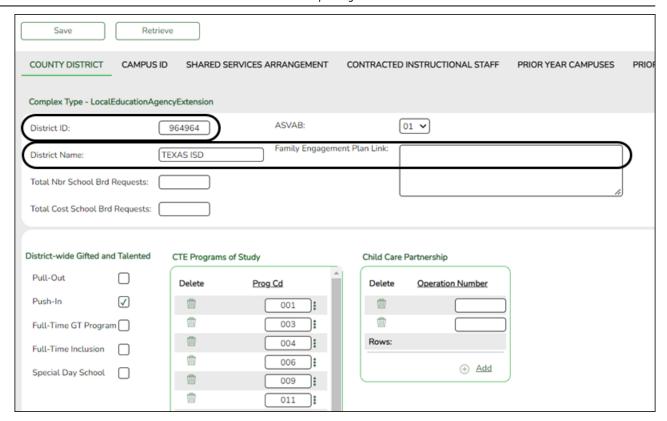
• Review the Family Plan Engagement Link and Child Care Operation Number

The following Organization data is always maintained from the maintenance pages; there is no extract, unless you used the Import External File utility.

NOTE: The Family Engagement Plan Link is no longer Mandatory and an incomplete tagline will no longer generate if the field is left blank.

• If not selected, you will receive a Special Warning upon submission.

State Reporting > Maintenance > Organization > County District



Reported Elements from County District:

Element	Code Table	Data Element	ASCENDER Name
E0212		DISTRICT-ID	District ID
E0213		DISTRICT-NAME	District Name
E1583		FAMILY-ENGAGEMENT-PLAN-LINK	
E1626	C216	PROGRAM-EVALUATION-TYPE	Code this element on Registration > Maintenance > District Profile > District Maintenance > State Reporting

State Reporting > Maintenance > Organization > Campus ID



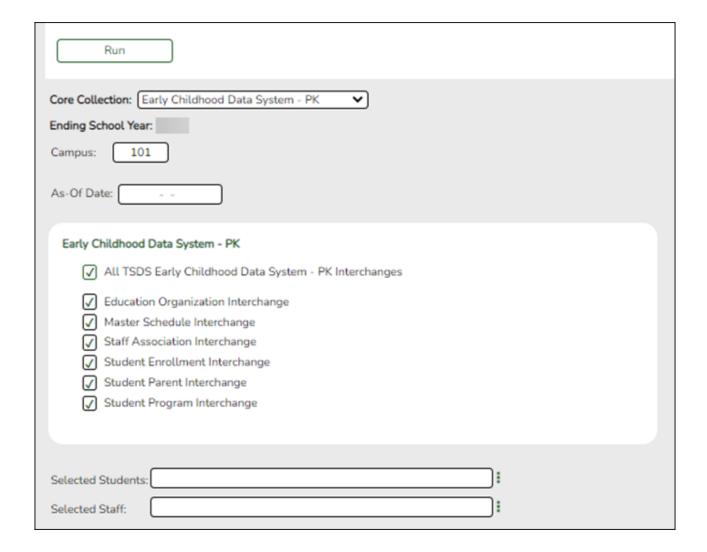
Reported Elements from Campus ID:

Element	Code Table	Data Element	ASCENDER Name
E0266		CAMPUS-ID	Campus

Element	Code Table	Data Element	ASCENDER Name
E0267		CAMPUS-NAME	Campus Name

• Create XML file.

State Reporting > Utilities > Create TSDS Core Collections Interchanges



	Select the submission. For the ECDS PK submission, select <i>Early Childhood Data System - PK</i> .
	(Display only) The submission year, as entered in the Submission Year field on State Reporting > Options, is displayed. For example, for the 2020-2021 ECDS-PK submission, the field would display 2021.
Campus	Type the three-digit campus ID. Leave blank to select all campuses in the district.

As-Of Date

(Required) Enter the as-of date for running this utility.

NOTES:

0

This date is used as the staff association date as well as for determining the course-section in the master schedule.

0

When determining which record to retrieve, the system first references the **PK End Of Year** date, if blank, then references the **PK Beginning Of Year** date. If both of those dates are blank, the entered **As-of Date** is used to determine which record to retrieve.

- ☐ Select the following individual interchanges for the ECDS PK submission.
 - All TSDS Early Childhood Data System PK Interchanges
 - Education Organization Interchange
 - Master Schedule Interchange
 - Staff Association Interchange
 - Student Enrollment Interchange
 - Student Parent Interchange
 - Student Program Interchange

Only courses with service ID 01010000 are included.

	Students	interchange. Type or click the ellipsis to select the students for whom you want to create an interchange. Separate multiple students (Texas unique student IDs) with a comma (e.g., 6895409515,1628657282,2986961713). Leave blank to select all students. Note: The As-Of Date field must be completed in order for this field to retrieve students.
Type or click the ellipsis to select the employees for who interchange. Separate multiple employees (Texas unique		The field is enabled if you selected all interchanges or a staff-related interchange. Type or click the ellipsis to select the employees for whom you want to create an interchange. Separate multiple employees (Texas unique staff IDs) with a comma (e.g., 4732877094.2568052155). Leave blank to select all staff.

The field is enabled if you selected all interchanges or a student-related

☐ Click **Run**.

Selected

When the process is complete, you are prompted to save a .zip file containing the individual files for the completed interchanges.

Note: The **As-Of Date** field must be completed in order for this field to retrieve

The default name of the zipped folder is *District_YYYY-MM-DD.HH-MM-SS*.TSDS.zip, where:

- District is the six-digit county-district number
- YYYY-MM-DD is the date when the folder was created

staff.

• HH-MM-SS is the hour, minute, and second when the folder was created

Example: 015101-2020-05-15.15-30-22.TSDS.zip

The default name for the individual files is District_Campus_Collection_TimeStamp_Interchange.xml, where:


- *District* is the six-digit county-district number
- Campus is the three-digit campus ID
- Collection is the nine-character collection (ending school year & submission)
- TimeStamp is the 12-digit date-time-stamp when the interchange was created (YYYYMMDDHHMM)
- *Interchange* is the name of the interchange created.

Example:

 $015101_000_2021TSDS_202005151420_InterchangeStudentProgramExtension.xml$

NOTE: The Student Program only extracts for Special Education; therefore, not all students will be written into this interchange, which may result in a blank interchange.

- ☐ If errors are encountered:
 - 1. Correct the data in ASCENDER.
 - 2. Re-run the interchange(s).



Back Cover